

Spectrophotometer

CM-5

An advanced all-in-one spectrophotometer with innovative operation to let anyone take measurements easily anytime



The CM-5 makes color measurements simple. Just switch it on and start taking measurements. No need to bother with a computer; the CM-5 has a full range of advanced functions including specialized indices for a variety of applications and a large color display that makes results easy to read.

Finally, high accuracy and ease of use in a compact top-port spectrophotometer!



Measurements as simple as 1-2-3!



Switch on power.

The CM-5 starts up and **automatically performs white/100% calibration*** using an internal white calibration plate behind the shutter.

* Not applicable to liquid transmittance measurements using cells.



Position sample.

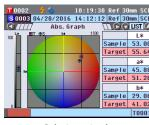
For reflectance, the **top port** makes measuring samples of various shapes and sizes easy. For transmittance, sliding open the CM-5 reveals a **large transmittance chamber**. Liquids can be measured using optional cells.

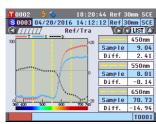


Press MEAS.

The measurement is taken and the results appear in the display. The *large color LCD* enables data to be shown not only numerically, but also on the colorimetric plots and spectral graphs that normally require a computer to display.

Actual CM-5 screens!



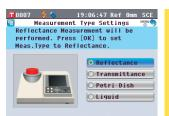


Colorimetric plot

Spectral reflectance graph

Screens can be shown in any of **8 languages:** English, Japanese, German, French, Italian, Spanish, Simplified Chinese, and Portuguese.

Just follow the wizard!



Even beginners can take measurements easily without mistakes.

The CM-5's **wizard mode** guides users through each step, helping users to make settings and take measurements without having to get out the instruction manual each time

Avoid multi-user confusion with USB!

The CM-5 lets users store their own settings on their own USB memory stick, so they can restore the settings they need by simply reading them from the memory stick instead of redoing settings individually.



Enter text directly with a USB keyboard *

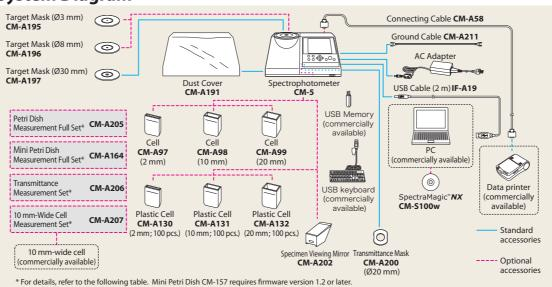
You can connect a USB keyboard * to the CM-5 to enter text directly when editing data names and comments.

*Keyboard layout: US keyboard layout





System Diagram



		Petri Dish Measurement Full Set CM-A205	Mini Petri Dish Measurement Full Set CM-A164	Transmittance Measurement Set CM-A206	10 mm-Wide Cell Measurement Set CM-A207
White Calibration Plate (with CD-ROM containing calibration data and data-setting software)	CM-A210	0	0		
Zero Calibration Box	CM-A124	0	0		
Target Mask (for Petri Dish)	CM-A203	0			
Petri Dish	CM-A128	0			
Calibration Glass (for Petri Dish)	CM-A212	0			
Target Mask (for Mini Petri Dish)	CM-A158		0		
Mini Petri Dish	CM-A157		0		
Calibration Glass (for Mini Petri Dish)	CM-A159		0		
Transmittance Zero Calibration Plate	CM-A213			0	
Transmittance Specimen Holder	CM-A96			0	
Transmittance Specimen Holder Attachment	CM-A199			0	
Transmittance Specimen Holder (10 mm-wide cells)	CM-A198				0
Transmittance Zero Calibration Plate (10 mm-wide cells)	CM-A204				0
Accessory Case	CM-A193	0	0	0	



Petri Dish Measurement

CM-A205



Mini Petri Dish

Measurement Full Set

CM-A164



Transmittance

CM-A206



10 mm-Wide Cell Measurement Set CM-A207

Compact, versatile color instrument

Reflectance measurements

The measuring port of the CM-5 is on top, so users can just place a solid object on the port and press the MEAS. button. There's no need to clamp the sample in a sample holder, and there's no worry about the sample shifting position.

And, by using a Petri dish (optional accessory), liquids, pastes, and powders can also be measured easily.

Samples are just placed on top, so even large samples can be measured.



By using the Ø3 mm target mask (optional accessory) even small samples can be measured.



Pastes can also be measured using a Petri dish (optional accessory).



Colorant pellets can be measured in raw form using a Petri dish (optional accessory).



Ø16 mm Mini Petri Dish for small sample amounts* (Optional accessory)

The optional Mini Petri Dish enables measurements of costly powder samples such as rare-earth metals, organic EL materials, pharmaceuticals, etc. to be taken using much less sample material (approximately 1/20 of amounts required using our conventional Petri Dish CM-A128). In addition, the automatic white calibration function also works with the Mini Petri Dish, so measurements can be taken shortly after switching the instrument on without performing calibration manually.



* This optional accessory can be used with firmware version 1.2 or later.

Transmittance measurements

The CM-5's transmittance chamber is large and sideless, enabling measurements of even large sample sheets with thicknesses up to 60 mm.



For liquids, optional cells with 3 optical path lengths for different sample densities are available, and commercial 10 mm-wide cells can also be used.



Internal calibration curves for measuring standard chemical/pharmaceutical indices

The CM-5 can measure several of the standard color indices commonly used in the chemical and pharmaceutical field: Gardner, Platinum-Cobalt Color Scale (Hazen/ APHA), Iodine Color Number, European Pharmacopoeia and US Pharmacopeia (equivalent to Japanese Pharmacopoeia color indices). Calibration curves for these indices are stored in the CM-5, so measurements of samples



based on these indices can be performed quickly and easily by anyone.

- * Index calibration curves were measured using 10 mm-Wide Cell Measurement Set CM-A207 and commercially available 10 mm-wide cells with 10 mm-wide cells with 10 mm optional path length.
- * APHA display range: 0 to 1000; Gardner display range: 0 to 18

Spectral absorbance measurements

Spectral absorbance can now be measured and displayed numerically or graphically, enabling evaluation of spectral absorbance for checking absorbance wavelengths, evaluating colorants, calculating K/S, determining components, etc.

Main Specifications

main specification					
Model	Spectrophotometer CM-5				
Illumination/viewing system	Reflectance: di:8°, de:8° (diffuse illumination: 8° viewing)				
		SCI (specular component included)/SCE (specular component excluded) switchable			
		Conforms to CIE No. 15, ISO 7724/1, ASTM E 1164, DIN 5033 Teil 7, and JIS Z 8722 condition c standard.			
	Transmittance:	di:0°, de:0° (diffuse illumination: 0° viewing)			
		Conforms to CIE No. 15, ASTM E 1164, DIN 5033 Teil 7, and JIS Z 8722 condition g standard.			
Integrating sphere size	Ø152 mm				
Detector	Dual 40-element silicon photodiode arrays				
Spectral separation device	Planar diffraction grating				
Wavelength range	360 nm to 740 nm				
Wavelength pitch	10 nm				
Half bandwidth	Approx. 10 nm				
Measurement range	0 to 175 % (Reflectance or transmittance); Output/display resolution: 0.01%				
Light source	Pulsed xenon lamp				
Measurement time	Approx. 1 s (to data display/output); Minimum measurement interval: Approx. 3 s				
Measurement/Illumination area	Reflectance:	leflectance: Changeable by changing mask and settings. LAV: Ø30 mm/Ø36 mm; MAV (optional): Ø8 mm/Ø11 mm; SAV (optional): Ø3 mm/Ø6 mm			
	Transmittance:	Approx. Ø20 mm/ Ø26 mm			
Repeatability	Spectral reflectance: Standard deviation within 0.1% (400 nm to 740 nm)				
	Chromaticity value: Standard deviation within ΔE*ab 0.04				
	(When a white calibration plate is measured 30 times at 10-second intervals after white calibration)				
Inter-instrument agreement	Within ΔE*ab 0.15 (Typical) (LAV/SCI) (Based on 12 BCRA Series II color tiles compared to values measured with a master body under Konica Minolta standard conditions)				
Transmittance chamber	No sides (unlimited sample length); Depth (maximum sample thickness): 60 mm Sample holders (optional) for holding sheet samples or containers of liquid samples can be installed/removed				
Display	5.7-inch TFT color LCD				
Display languages	English, Japanese, German, French, Italian, Spanish, Simplified Chinese, Portuguese				
White/100% calibration	Automatic white (reflectance)/100% (transmittance) calibration using internal white calibration plate				
	(Not applicable to 100% calibration when using cells for transmittance measurements of liquids.)				
Interfaces	USB 1.1(Connection to PC, USB memory *1, USB keyboard *2); RS-232C standard (Connection to serial printer)				
Observer	2° or 10° Standard Observer				
Illuminant	A, C, D50, D65, F2, F6, F7, F8, F10, F11, F12, ID50, ID65 (simultaneous evaluation with two light sources possible)				
Displayed data	Spectral values/graph (reflectance, transmittance, absorbance) , colorimetric values/graph, color-difference values/graph, pass/fail judgment, pseudocolor, color assessment				
Colorimetric data	L*a*b*, L*C*h, Hunter Lab, Yxy, XYZ, and color differences in these spaces; Munsell				
Indexes	Reflectance:	MI; WI (ASTM E 313-73, ASTM E 313-96, Hunter); YI (ASTM E 313-73, ASTM E 313-96, ASTM D 1925); WB (ASTM E 313-73); ISO Brightness			
	Transmittance:	Gardner; Iodine Color Number; Platinum-Cobalt Color Scale (Hazen/ APHA); European Pharmacopoeia; US Pharmacopeia			
User index	User-defined ind	ex (Optional Data Management Software SpectraMagic™ NX required for setting user index.)			
Color-difference equation		, ΔΕ*94 (CIE 1994), ΔΕ00 (CIE DE2000), ΔΕ (Hunter), CMC (I: c)			
Pass/Fail judgment	Tolerances can be set to colorimetric values (except Munsell), color-difference values, or reflectance index values				
Data memory	Measurement data: 4,000 measurements; Target color data: 1,000 measurements				
USB memory*1 storage	Storage of measurement data and target color data. Storage/reading of measurement condition settings				
Power	AC 100 to 240 V, 50/60 Hz (using exclusive AC Adapter)				
Size (W × H × D)	Slide cover closed: 385 × 192 × 261 mm Slide cover open: 475 × 192 × 261 mm				
Weight	Approx. 5.8 kg				
Operation temperature/ humidity range	13 to 33°C, relative humidity 80 % or less (at 33°C) with no condensation				
Storage temperature/ humidity range	0 to 40°C, relative	humidity 80 % or less (at 35°C) with no condensation			
, , ,					

- *1 USB memory devices with no security features are supported.
- *2 USB human interface device class US layout keyboards are supported.

(Operation is not guaranteed for all of the above supported USB memories and keyboards.)



SAFETY PRECAUTIONS

For correct use and for your safety, be sure to read the instruction manual before using the instrument.

- Always connect the instrument to the specified power supply voltage. Improper connection may cause a fire or electric shock.
- The specifications and appearance shown herein are subject to change without notice.
- · If you have any questions about specifications, please contact your Konica Minolta representative.
- Konica Minolta, the Konica Minolta logo and symbol mark, and "Giving Shape to Ideas" are registered trademarks or trademarks of KONIČA MINOLTA, INC.

ISO Certifications of KONICA MINOLTA, Inc., Sakai Site





KONICA MINOLTA, INC. Konica Minolta Sensing Americas, Inc. Konica Minolta Sensing Europe B.V.

Osaka, Japan New Jersey, U.S.A. European Headquarter /BENELUX German Office French Office **UK Office** Italian Office Swiss Office Nordic Office Polish Office Turkish Office SE Sales Division Beijing Office Guangzhou Office Chongqing Office Qingdao Office Wuhan Office

Nieuwegein, Netherlands München, Germany Roissy CDG, France Warrington, United Kingdom Cinisello Balsamo, Italy Dietikon, Switzerland Västra Frölunda, Sweden Wrocław, Poland Istanbul, Turkey Shanghai, China Beijing, China Guangdong, China Chongqing, China Shandong, China Hubei, China Singapore Goyang-si, Korea

Phone: 888-473-2656 (in USA), 201-236-4300 (outside USA) O1-236-4300 (otiside USA) Phone: +31 (0) 30 248-1193 Phone: +49 (0) 89 4357 156 0 Phone: +33 (0) 1 80 11 10 70 Phone: +44 (0) 1925 467300 Phone: +39 02849488.00 Phone: +39 02849488.00 Phone: +41 (0) 43 322-9800 Phone: +46 (0) 31 7099464 Phone: +48 (0) 71 73452-11 Phone: +90 (0) 216-528 56 56 Phone: +86- (0) 21-5489 0202 Phone: +86- (0) 10-8522 1551 Phone: +86-(0)20-3826 4220 Phone: +86-(0)23-6773 4988 Phone: +86-(0)532-8079 1871

Fax: +31(0)30 24 81 211 Fax: +49(0)89 4357 156 99 Fax: +33(0)1 80 11 10 82 Fax: +44(0) 1925 711143 Fax: +39 02849488.30 Fax: +41(0)43 322-9809 Fax: +48 (0)71 734 52 10

Fax: 201-785-2482

Fax: +90 (0) 212-253 49 69 Fax: +86- (0)21-5489 0005 Fax: +86- (0)10-8522 1241 Fax: +86-(0)20-3826 4223 Fax: +86-(0)23-6773 4799 Fax: +86-(0)532-8079 1873 Fax: +86-(0)27-8544 9991 Fax: +65 6560-9721 Fax: +82(0)31-995-6511

Konica Minolta Sensing Singapore Pte Ltd. Konica Minolta Sensing Korea Co., Ltd. Addresses and telephone/fax numbers are subject to change without notice. For the latest contact information, please refer to the KONICA MINOLTA Worldwide Offices web page :

Konica Minolta (CHINA) Investment Ltd.

Phone: +86-(0)27-8544 9942 Phone: +65 6563-5533 Phone: +82(0)2-523-9726 https://konicaminolta.com/instruments/network

©2009 KONICA MINOLTA, INC.